BIOL115 GENES TO ORGANISMS Lecture notes

Lecture 1: Introduction

Lecture 2: Scientific Method/Evolution

Scientific Inquiry

- Discovery science = describing nature
- Hypothesis-based science = explaining nature
- Provided us with an understanding of us and the world around us
- Science and technology drives society
- Data collection of observations
 - Qualitative
 - Quantitative

Hypothesis - answer to a well-framed question, leads to predictions

- Must be testable and falsifiable
- Never proven research supports, can be refuted, one observation needed
- Many studies that support = hypothesis \rightarrow theory

Scientific Method STEPS

- 1. Observation (previous work included)
- 2. Hypothesis
- 3. Prediction
- 4. Experiment
 - a. Design experiment, including how data will be analysed
 - b. Collect data
 - c. Analyse data
- 5. Refute/Support hypothesis
- 6. Communicate (Discussion)

Advantages/Disadvantages

- Advantages objective, logical series of steps, repeatable, easy to communicate, importance of prediction and evidence
- Disadvantages not all science is done in this way, science is almost never a linear progression of steps Deductive/Inductive Reasoning
 - Deductive = general principles to deduce the answer to q's
 - Inductive = series of examples from which to draw general conclusions

Words and Meanings

- Law generalisation about data, statement of relationships between variables
- Hypothesis conclusions based on experience, background, knowledge, observation and logic, also possesses explanatory power
- Theory broad explanation for phenomena, supported by many lines of evidence

Controls

- Experiments must include a treatment group and non-treatment control group
- Placebo effect = people given no medically active treatment have a strong positive improvement in condition
- Effect size of the treatment is the difference between the treatment group and the control group NOT the different between treatment and no treatment

Scientific understanding

- Resistance to changing long-held beliefs
- Public get scientific info form secondary/tertiary sources info is miscommunication Scientific Communication
 - Collaborative, ideas/discoveries discusses at conferences, publications
 - Ideas are peer reviewed before publishes, ensures validity of inquiry/conclusions

Swales outline

- What is the problem?
- Why is it important?

BIOL115 GENES TO ORGANISMS

Lecture notes

- What has been done so far?
- What hasn't been done?
- What did you do?

Evolution

- Organisms reproduce \rightarrow offspring like parents but slightly different (sexual reproduction)
- Some variants survive better than others
- Environment has a finite carrying capacity ightarrow fitter offspring will reproduce more offspring
- Populations will adapt to environments over time
- Terminology:
 - Natural selection 'internal' or 'external' factors affect survival or reproduce ability, those which survive to reproduce = fitter
 - o Populations evolve over time
 - o Natural selection can only increase or decrease traits that an heritable
- E.g. Sickle Cell Anaemia
- Evolutionary relationships phylogenetic trees used to describe relationships among taxa
- Explains both unity and diversity of life and influences all levels of biological organisation

Lecture Vocab

- Controlled variable
- Controlled experiment
- Data
- Deductive reasoning
- Dependant Variable
- Hypothesis
- Independence Variable
- Inductive Reasoning
- Observation
- Science
- Scientific Inquiry
- Theory

Lecture 3: DNA - the molecule of heredity

Biological Information

- Serves 2 functions:
 - o Direct expression of proteins (structure/function of cells)
 - Passed onto subsequent
 - generation
- Darwin could not explain mechanism of inheritance

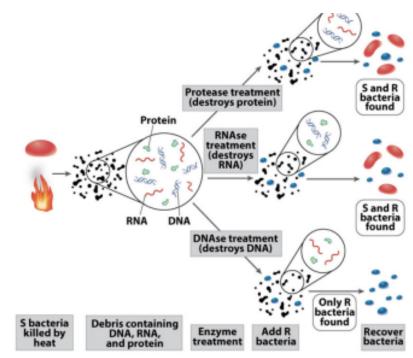
Mendel: traits are encoded by 'heritable factors;

- Mendel examined inheritance using pea plants – observed breeding
- Heritable factors are passed on to the next generation in defined ratios = genes
- Ability for factors to be passed on = heredity

Drosophila chromosomes

- Morgan chromosomes caused sex, and variation can be sex-linked
- Heritable factor is on chromosome

Griffith experiment



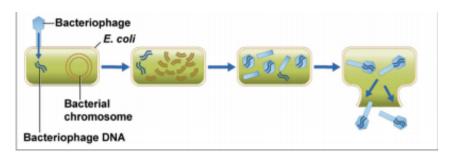
BIOL115 GENES TO ORGANISMS

Lecture notes

- 'Transforming principle' change nonvirulent R into virulent S strain
- A bacteria's strain and virulence must be encoded in a non-living chemical info can be transferred from dead to living bacteria

Avery Bioassay

- DNA not RNA or protein is the
- 'transforming principle"
- Erwin Chargaff
 DNA nitrogenous bases A-T, C-G
- Hershey-Chase experiment
 - Bacteriophage viruses (Phages) to show that DNA, not protein, was the essential component for transfer of genetic info
 - DNA core or protein coat of phage was radioactively labelled



- Labelled phages used to infect bacteria, infected cells were separated by centrifugation
- Pellet contained the cell contents while the supernatant contained phage particles that did not enter the cell
- Only radioactively labelled DNA was found in the pellet, indicating that DNA entered the cell

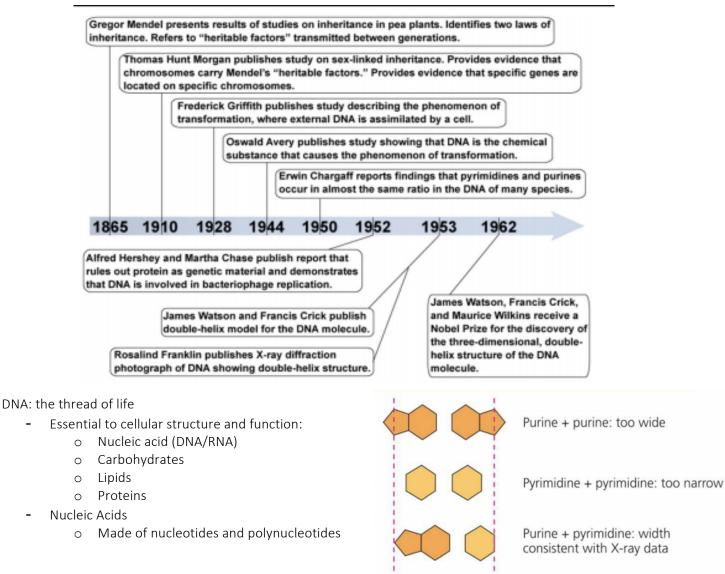
Rosalind Franklin

- Structure of DNA deduced form X-ray crystallography = scatter pattern of X-rays passing through a crystal of DNA molecules

- X-ray crystallography reveals repeating patterns in DNA with dimensions of 0.34nm, 3.4nm and 2nm

Watson and Crick

- Discovered the structure of DNA in 1953



BIOL115 GENES TO ORGANISMS

Lecture notes

- Phosphate group (phosphate backbone), sugar (deoxyribose) and nitrogenous base (A, T, C, G)
- Pyrimidine 4 carbon ring connected by nitrogen atoms at the 1 and 3 end
- Purine pyrimidine ring connected to an imidazole ring (double ring)
- Four bases: A = adenine, T = thymine, C = cytosine, G = guanine complementary base pairs (Chargraff)
- A and G = purines (long molecule), C and T = pyrimidine (short molecule)
- Other Structural Characteristics of DNA
 - o 2 polynucleotide strands with sugar-phosphate backbones linked with purine-pyrimidine pairs
 - o Strand has directionality
 - o 5' \rightarrow 3' direction of one strand is opposite to the complementary strand which is 3' \rightarrow 5'
 - o Antiparallel two complementary strands running in opposite directions
- Replication of DNA Semiconservative

Lecture 4: DNA, genes and chromosomes

Information Transfer

- DNA \rightarrow organisms
- Info carrying molecule nucleus contains DNA and protein, 4 DNA bases, 20 amino acids, many people thought it was proteins
- 1953 Watson and Crick showed info carrying molecule was DNA
- Prokaryotes DNA is single, circular, no nucleus, many other sources of DNA
- Eukaryotes DNA is arranged into a number of linear chromosomes, one set form father and one from mother, n = haploid (half), 2n = diploid

Chromosomes

- Protein and DNA, equal mass of each
- Fixed by species e.g. human = 46 chromosomes (23 pairs)
- Eukaryotic chromosomes exist in an uncondensed state called chromatid, condenses during replication
- Eukaryotes chromosomes are in nucleus, mitochondria and chloroplasts
- Prokaryotes found in cytoplasmic region called nucleoid, small circular pieces of DNA called plasmids
- Bacterial chromosomes are small, eukaryotic chromosomes are large

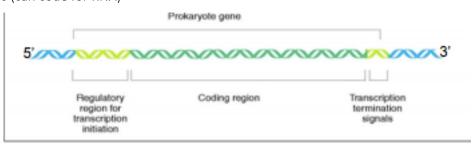
Lecture 5: DNA, genes and genomes

Vocab - Gene density, genome, gene, genotype, promoter, regulatory regions, open reading frame, introns, exons Arginine Synthesis

- Beadle and Tatum mould was mutated, enzyme wasn't produced faulty enzyme
- Each enzyme was encoded by a different gene

What is a gene?

- Carried on chromosomes, DNA = molecule of hereditary
- Muller X-rays caused mutations in genes
- Beadle and Tatum bread mould (Neurospora) irradiated with X-rays couldn't make some enzymes
 - Each gene contain info for making one enzyme (one gene-one enzyme hypothesis)
 - One gene-one protein \rightarrow one gene-one polypeptide hypothesis \rightarrow further updated as genes don't always code for polypeptides (can code for RNA)
- Specify biological traits (Mendel, Griffiths)
- Contained in chromosomes sex linkage, sex determination
- When damages by X-rays, fails for produce enzymes (protein)
- The gene is the basic physical and functional unit of heredity. It



consists of a specific sequence of nucleotides at a given position on a given chromosome that codes for a specific protein (or, in some cases, an RNA molecule).

BIOL115 GENES TO ORGANISMS Lecture notes